

Allworth MASTER BUILT HOMES

allworthhomes.com.au

Clever designs with attached Granny Flats

Introducing this design range, the Solante. Drawing it's inspiration from the successful Mondello Duet range, but created to maximise the living spaces for families looking for homes with self-contained Granny Flats.

With great-sized bedrooms, and open-plan living spaces, the Solante range gives modern families a variety of living / entertaining zones that is so important to many when deciding on the right design for your family home.

The Solante range offers you a variety of Granny Flat options ranging from 1 bedroom to 2 bedrooms with great layout options for your granny flat.

Have you heard about our 'Aspire' options? Simply choose which options you would like to add to your home. Take one, or take them all. These options have all been created with you in mind, so you can build your home, your way to suit your lifestyle.

In choosing an Allworth Home you will have the benefit of 40 years master built experience. We have mastered the planning and building process, honed to a point, being recognised as one of the most efficient builders in New South Wales.

We understand that all customers are different and all have distinct lifestyle needs. With many home designs to choose from, you'll be sure to find what you are looking for at Allworth Homes.

Take a look through our Solante brochure and talk to one of our friendly New Home Consultants.








Smart Space 10 Granny Flat on display at Housing World Nowra





4 BEDROOM / 1 BEDROOM GRANNY FLAT / OPTION A



5

3

2

1



Width: 12.56m	Depth: 21.50m
Size: 27.43 sq.	Area: 255.13m ²



4 BEDROOM / 1 BEDROOM GRANNY FLAT / OPTION B



5

3

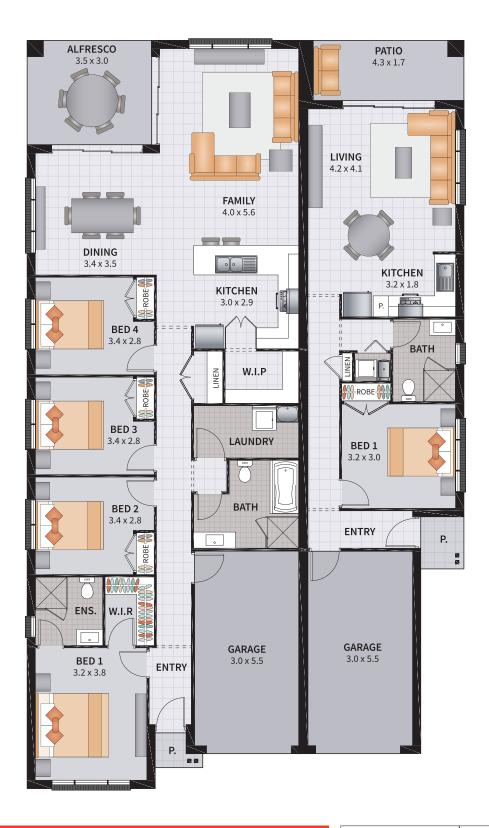
2

1



Width: 12.56m	Depth: 21.50m
Size: 27.72 sq.	Area: 257.80m ²

4 BEDROOM / 1 BEDROOM GRANNY FLAT / OPTION C



5

3

2

1



Width: 12.56m	Depth: 21.50m
Size: 27.43 sq.	Area: 255.13m ²



ASPIRE options

Get the options you want at the budget that suits you.



Visit allworthhomes.com.au/aspire-package to find out more about these options 4 BEDROOM / 1 BEDROOM GRANNY FLAT / OPTION D



5

3

2

1



Width: 12.56m	Depth: 21.50m
Size: 27.43 sq.	Area: 255.13m ²



4 BEDROOM / 1 BEDROOM GRANNY FLAT / OPTION E



5

3

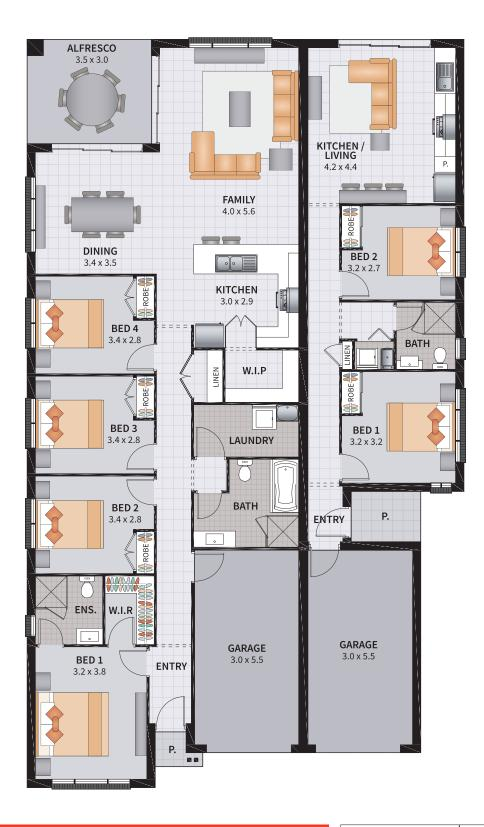
2

1



Width: 12.56m	Depth: 21.50m
Size: 27.13 sq.	Area: 252.39m ²

4 BEDROOM / 2 BEDROOM GRANNY FLAT / OPTION A





SUITS 15m x 30m REGULAR LOTS

Width: 12.56m	Depth: 21.50m
Size: 27.13 sq.	Area: 252.39m ²

3

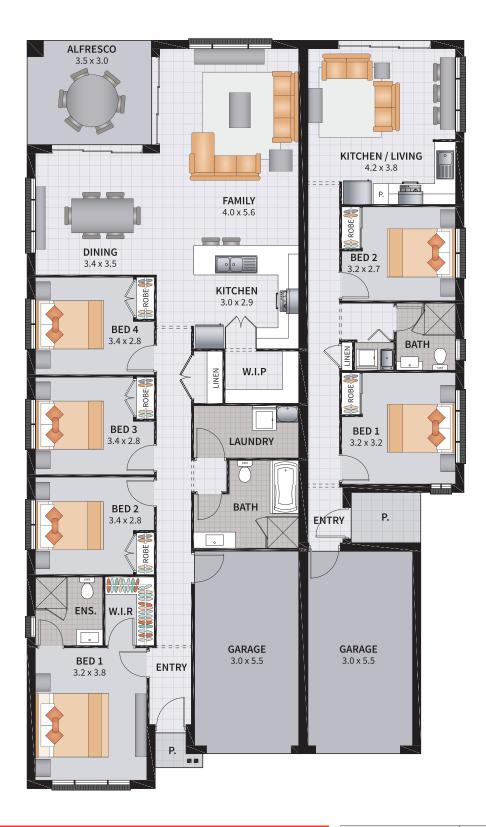
6

2

1



4 BEDROOM / 2 BEDROOM GRANNY FLAT / OPTION B



6

3

2

1



Width: 12.56m	Depth: 21.50m
Size: 27.13 sq.	Area: 252.39m ²



NEW HAMPTONS 24°





ALTO 24°



CAPE 24°

FAÇADE ONLY ON DISPLAY AT THAT LOCATION

BIZANTE 24°



CLASSIC 24°





MODERNIST 24°



COASTAL 24°



COTTAGE 24°



FLAIR 24°



HAMPSHIRE 24°





WEST HAMPTONS 24°



HAMPTONS 24°



LARGO 24°





FAÇADE ONLY ON DISPLAY AT THAT LOCATION













FAÇADE DISPLAYED AT HOMEWORLD WARNERVALE

RAZA 24°



RESORT 24°



URBAN 24°

TERRACE 24°



VERVE 24°



VISTA 24°

FAÇADE ONLY ON DISPLAY AT THAT LOCATION



VISTA LARGO 24°





Because you're worth it!

allworthhomes.com.au

1300 769 988

The content shown is the property of Allworth Constructions and may not be copied in whole or part without the express written permission of the company. Lot width and Lot depth sizes are to be used a guide only and is subject to Authority requirements, Developer guidelines and site conditions. Façades shown are for illustration purposes only and may alter structure and dimensions slightly depending on design. For more information contact your Allworth New Home Consultant. The content is correct at time of publishing (18.9.23) and supercedes any previous version published. AWH-DL-Brochure-Solante-18.9.23

Allworth Constructions Pty Limited. ABN 78 002 565 353. BL34459.